spirax sarco

Thermodynamic Steam Trap BTD52L

The BTD52L Thermodynamic Steam Trap is constructed entirely of 316L stainless steel and is suitable for aggressive condensate often found in clean steam systems using deionized water. Condensate and air are discharged at saturated steam temperature without the need for a water seal.

Model	BTD52L		
РМО	150 psig		
Sizes	1/4",3/8" & 1/2"		
Connections	NPT, 0.065" O.D. Tube (1/2" only) Tri-Clamp®* compatible (1/2" only)		
Construction	316L Stainless Steel		
Options	BSP connections Insulcap		

Limiting Operating Conditions

Max. Operating Pressure (PMO) 150psig (10 barg)

Minimum pressure for satisfactory operation is 3.5 psi (0.24 bar) Maximum back pressure should not exceed 80% of the inlet pressure under any conditions of operation, otherwise the trap may not shut.

Max. Operating Temperature

850°F(454°C)

at all operating pressures

Pressure Shell Design Conditions

PMA 230 psig/0-850°F 16 barg/0-454°C

Max. allowable pressure

850°F/0-230 psig 454°C/0-16 barg

Max. allowable temperature

Standards

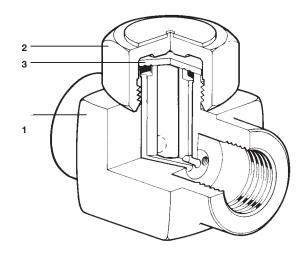
These products fully comply with the requirements of the European Equipment Directive 2014/68/EU

Capacities						
Pressure (psig)	1/2" sanitary clamp, 1/2" OD tube end, 1/4" NPT Flow (lb/h)	3/8",1/2" NPT Flow (lb/h)				
5	71	167				
10	89	185				
15	101	196				
20	111	204				
25	120	210				
50	150	270				
75	171	331				
100	188	393				
125	203	454				
150	215	515				

All flows shown are differential flows

Typical Applications

In the biotechnology, pharmaceutical, fine chemical, food, dairy and beverage industries: main drip service, WFI system sterilization, and drainage of steam filter housing and separators.





00-876-5406

COLLINSPIPE.COM SAFETYVALVEREPAIRS.COM **COLLINSCOMPRESSORS.COM**

Construction Materials

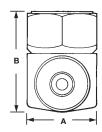
No.	Part	Material	
1	Body	Stainless Steel	AISI 316L
2	Сар	Stainless Steel	AISI 316L
3	Disc	Stainless Steel	AISI 316L
	Insulcap (optional)	Aluminum	

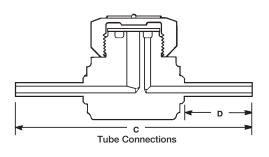
Material Certification

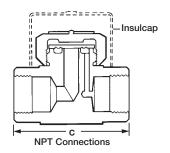
Actual mill test reports covering the O.D. tube and Tri-Clamp® body and cap material are available if specified at the time of ordering.

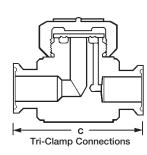
Thermodynamic Steam Trap BTD52L

Dimensions (nominal) in inches and millimeters									
Size	Α	В	C Tube	C Screwed	C Tri-Clamp	D Tube	Weight Tube	Weight Screwed	Weight Tri-Clamp
1/4"	1.4	2.1	_	2.6	_	-	_	1 lb	_
	36	53	-	65	-	_	-	.45 kg	-
3/8"	1.4	2.1	_	2.6	_	_	_	1 lb	_
	36	53	-	65	-	-	-	.45 kg	-
1/2"	1.4	2.1	4.8	2.6	2.6	4.8	1 lb	1 lb	1.2 lb
	36	53	123	65	65	123	.45 kg	.45 kg	.55 kg









Options

Insulcap - The insulcap is a friction-fit cover designed to reduce the effect of excessive heat loss resulting from low ambient temperatures, wind, rain, etc. Available as a spare

Sample Specification

Steam trap shall be all ANSI 316L stainless steel thermodynamic disc type with connections on a common center line which can be installed in any position. Integral seat design. Shall not require any water seal for normal operation. Spirax Sarco type BTD52L for all pressures between 3.5 psig (0.24 barg), and 150 psig (10 barg).

Installation

Preferably install in a horizontal line as close as possible to equipment or pipeline being drained. For freeze proof or self-draining installations, or where horizontal fitting is not possible, the BTD52L may be installed vertically. Full-flow isolating valves should be installed upstream and downstream of the trap.

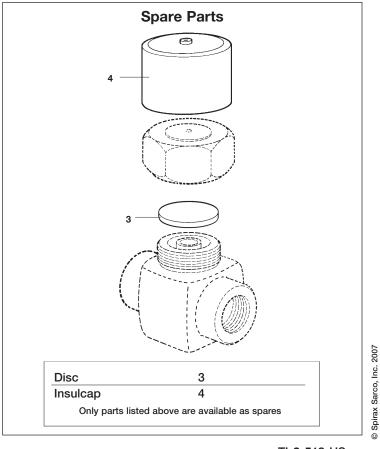
Maintenance

This product can be maintained without disturbing the piping connections. Complete isolation of the trap from both supply and return line is required before any servicing is performed.

The trap should be disassembled periodically for inspection and cleaning of the disc and seat.

The only wearing parts of the trap are the disc and seat rings, which should be inspected and cleaned periodically. Slight wear can often be corrected by resurfacing on a lapping plate.

Complete installation and maintenance instructions are given in the IMI sheet, which accompanies the product.



Telephone: (803) 714-2000 FAX (803) 714-2222

TI-2-518-US 3.17